Introduction and Applications

The M5A and DCM are full digital drives, featuring a compact design, optimized to reduce size and costs and ntegrating the most recent generation of motor phase current monitoring. Thi sa features allow a smoothing stepper motor control, reducing the vibrations even at low speed minimizing the motor heating. Equipped with digital and analog I/O, these drives can be controlled directly from a PC or PLC via digital frequencies, analog references or slave fieldbus, and they can be software level customized for each client through IDE for PC Windows. Opened to the hardware customization, the Ever Elettronica 'open frame' drives are ideal for applications that require the costs and space optimization, combined with direct drive control with less vibration in a wide speed range.

Specifications

MODELS

R

DETERGRATICS

Code	Power supply	Maximal output current
M5A	24 ÷ 60 Vdc	6.0 Arms
DCM	12 ÷ 24 Vdc	0.5 Arms

POWER STAGE

40kHz. bipolar chopper H-Bridge

INPUTS

3 5 Vdc NPN, PNP or line driver digital inputs (300 kHz)
1 analog input
1 analog output

CONTROL INTERFACE

RS485 or I²C

OUTPUTS

1 digital output 24 Vdc - 100 mA

STEP RESOLUTION

Step type	Steps per rev.	Degrees per step	
Passo pieno	200	1.8°	
1/2	400	0.9°	
1/4	800	0.45°	
1/8	1600	0.225°	
1/16	3200	0.1125°	
1/32	6400	0.05625°	
1/64	12800	0.028125°	
1/128	25600	0.0140625°	

SAFETY PROTECTIONS Over/Under Voltage, Over Current, Over Temperature

DRIVE STATUS MONITORING Power LED and failure status LED

TEMPERATURE Working: from 0°C to 50°C ; storage from 0°C to 55°C

HUMIDITY 0% ÷ 90%

Full Digital Drives for 2 phase stepper motors for High Performances at Low Costs



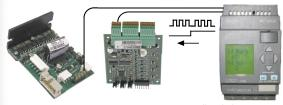
M5A & DCM SlimLine Drives

- Equipped with Advanced Safety Devices:
 √ tested for direct unit installation
 √ failures monitoring and handling
- Main Drive's characteristics:
- \checkmark low motor vibrations \checkmark low mechanical noise \checkmark low heat production
- $\sqrt{\text{excellent EMC properties}}$
- \checkmark safety protections
- √ compact dimensions
 √ no motor resonance
 √ high reliability
 es √ easy to set-up
 √ high speed and torque drive




EVER Motion Solutions srl Via del Commercio, 2/4 -9/11 Loc. S. Grato - Z.I. 26900 - LODI (LO) - Italy Tel. 0039 0371 412318 - Fax 0039 0371 412367 email infoever@everelettronica.it www.everelettronica.it

-Digital Frequency




Controllore di altri costruttori

The motor speed and position are controlled by a master (axis board or PLC) via digital frequency in either clock up/ clock down or clock & direction mode.

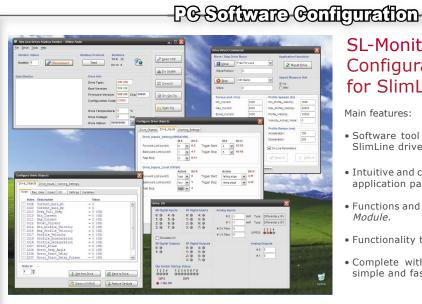


Controllore di altri costruttor

The position or the motor rotation speed is controlled by an analog signal generated by a PLC or a potentiometer. In this mode, using an analog sensor to read the motor angular position, it's possible to make absolute positions in a simple and economical.



Through the serial interface is possible to control the motor position, rotation speed and control all the hardware resources of which this 'open frame' drives are equipped. For example, it is possible a check of the digital or analog I/O, or monitor the drive operating status.



G

(1

NO MOG


6

112012/

SL-Monitor Configuration environment for SlimLine drives

Main features:

- Software tool to configure the M5A and DCM SlimLine drives with serial interface.
- Intuitive and complete screens to configure the application parameters.
- Functions and tools to set the Advanced Motion Module.
- Functionality to update the drives' firmware.
- Complete with software tools to debug in a simple and fast way the created application.



Mechanical Data

Models	Dimensions (mm)		Weight (g.)	
M5A	26.0	85.0	70.0	250
DCM	14.0	67.0	63.0	250

Med Ena AEM rol notificantoful galiebro

Ordering code Power		System Resources						
Versions	Configuration	Power Supply	Current	Digital Inputs	Analog Inputs	Digital Outputs	Analog Outputs	Fieldbus
				M5A Drives				
M5Av10	c0400	24 ÷ 60 Vdc	0 ÷ 4.3 Arms (0 ÷ 6.0 A peak)	3 5Vdc 300 kHz configurable as NPN	1 (0 ÷ 3 Vdc)		1	RS485 Modbus
M5Av11	c0400	24 ÷ 60 Vdc	0 ÷ 4.3 Arms (0 ÷ 6.0 A peak)	4 5Vdc 300 kHz configurable as NPN	/		1	RS485 Modbus
M5Av12	c0414	24 ÷ 60 Vdc	0 ÷ 4.3 Arms (0 ÷ 6.0 A peak)	3 5Vdc 300 kHz configurable as NPN	1 (0 ÷ 5 Vdc)		1	RS485 Modbus
DCM Drives								
DCMv00	c0400	12 ÷ 24 Vdc	0 ÷ 0.5 Arms (0 ÷ 0.7 A peak)	3 5Vdc 300 kHz configurable as NPN or PNP	1 (0 ÷ 10 Vdc)	1 5 Vdc NPN transistor output for Fault	0	RS232 Modbus