Code	Power supply	Current					
SW5A9030	100 ÷ 240 Vac (monophase)	3.0 Arms (4.2 Apk)					

EMULATED STEP RESOLUTION

Stepless Control Technology (65536 position per turn)

COMMUNICATION INTERFACES
EtherCAT or Ethernet (Modbus TCP/IP) or Profinet or
CANopen + Serial (Modbus RTU)

ENCODER INTERFACES

incremental encoder input 5V differential RS422 or single-ended TTL/CMOS (isolated) absolute encoder input 5V SSI or BISS-C (isolated)

SCI INTERFACE SCI service interface for programming and real time debug

OPTOCOUPLED INPUTS

up to 16 digital inputs

OPTOCOUPLED OUTPUT

up to 12 digital outputs

ANALOG INPUTS

up to 2 isolated inputs

ANALOG OUTPUT

up to 2 isolated outputs

OPTOCOUPLED STO INPUTS

Safe Torque Off inputs

SAFETY PROTECTIONS

over/under-voltage, over current, overheating, short circuit between motor phase to phase and phase to ground

TEMPERATURES working from 5°C to 50°C, storage from -25°C to 55°C

HUMIDITY

5% ÷ 85% not condensing

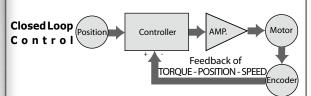
PROTECTION DEGREE

PROTECTION CLASS

Class I Equipment

-Open-Loop//Glosed-Loop-





Better control compared to both an open loop stepper solution and a servo-controlled brushless solution

Programmable vectorial drivers for 2 phases stepper motors



- Powered from the main AC supply
- Vectorial control
- Absolute or incremental encoder inputs
- Safe Torque Off inputs (STO) SIL3/PLe
- Closed loop
- Serial Service for real time programming and debugging
- New e3PLC Programming Environment, easy and intuitive
- UL recognized certified

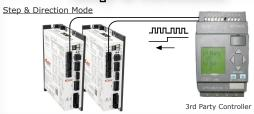
E-MOTION SOLUTIONS

EVER Motion Solutions srl

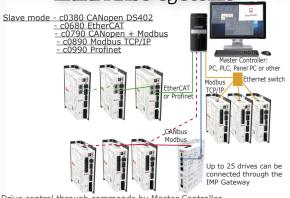
Via del Commercio, 2/4 -9/11 Loc. S. Grato - Z.I. 26900 - LODI (LO) - Italy

Tel. 0039 0371 412318 - Fax 0039 0371 412367 email infoever@everelettronica.it www.everelettronica.it

Step & Direction



Multi-Axce-Systems



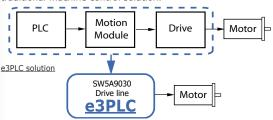
Drive control through commands by Master Controller. Suitable for multi axes systems (up to 127 drives). Built in powerfull Motion Module functionality assures perfect synchronization among axes and reduces Master Controller workload

Standl-Moma-Moda

User Programmable - e3PLC- c0790 / c0690 / c0890 / c0990

FIELDBUS DRIVES WITH AUTONOMOUS FUNCTIONING that, by integrating advanced PLC and motion controller

functions in one single device, programmable by the user with the IDE for Windows PC and e3PLC, allows to reduce the traditional machine control solution.



The e3PLC IDE allows the user to access all the I/O control functions and resources, provided by the drive, and to locally program its Motion Control Module, which can also be synchronized with other drives and events of the controlled process. Thanks to the advanced functionalities of the Power Motion Module, an integrated Real-time Process Module, applications can be easily created for special applications such as: Labelling

- Electronic cams
- Control Sequences of cable processing
- Many other user-customized processes ...

Configuration software

Fieldbus configuration (slave)



IDE e3PLC configuration (programmable)

9



Ever co. proprietary PC Software Tools for easy and quick configuration or programming, real time debug and supervision of each system

Autonomous management of the firmware for the execution of the **homing**, of the target movement with relative or absolute quota and for the generation of the ramp profiles

Torque mode for operation with torque limitation

Speed control thanks to digital inputs, analogue inputs or fieldbus

Electronic CAM with advanced programming of internal profiles inside the drive

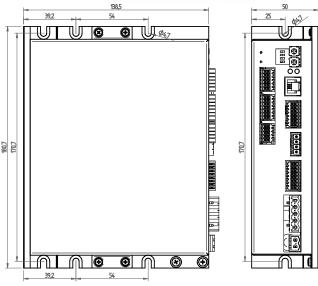
Electric shaft with encoder or analogue input with variable tracking ratio (Electric Gear)

Fast inputs and outputs for motor' start & stop and event synchronization for high speed response applications such as labeling, nick finder, flying

Possibility to synchronize the movements in multi-axis systems, even without fieldbus

Enabling and on-the-fly changing of the motion control modes

Mechanical-Daia



Models	Dimensions (mm) H			Weight (g.)	
SW5A9030x2x1-20	180.7	50.0	138.5	800 g. approx	

Ordering Information for SWEA9090 Drives

Ordering code Power		System Resources									
Versions	Config.	Power Supply	Current	Digital Inputs	Digital Outputs	Analog Inputs	Analog Outputs	STO Inputs	Interface	SCI Interface	Control Mode
SW5A9030 Drives Line											
SW5A9030L221-20 c0380 c0790	c0380	100 ÷ 240 Vac 3.0 Arm		4	3			· Safe Torque Off	CANbus Canopen + Serial Modbus	For configuration or programming and real time debug.	Fieldbus CANBus DS402
	c0790										e3PLC CANbus + Modbus
SW5A9030L2G1-20 c0380 c0790	c0380		1	16	12	2	2				Fieldbus CANBus DS402
	c0790				12	2					e3PLC CANbus + Modbus
SW5A9030E2G1-20	c0890	(monophase)		16	12	2	2		Ethernet (Modbus TCP/IP)		e3PLC CANbus + Modbus TCP/IP
SW5A9030H221-20 c0680 c0690	c0680			4					EtherCAT		Fieldbus EtherCAT
	c0690				3						e3PLC EtherCAT
SW5A9030T221-20	c0990		4	3				Profinet		e3PLC CANbus + Profinet	

ı	Configuration and Programming Kits					
ı	Kit code	Description				
l	SW5_SERV00-SL	SCI service kit with cables, service serial to RS485 and RS485 to USB converters and Ever Studio configuration software.				
l	SW5_SERV00-EE	SCI service kit with cables, service serial to RS485 and RS485 to USB converters and e3PLC programming software.				